

#### MORE ECONOMIC

• Lower hydrocarbon, carbon monoxide, particulate and NOx emissions with Stage IIIB-compliant engine.

#### MORE PRODUCTIVE

• Reach higher with world's tallest self-propelled telescopic boom lift. Up to 56.56 m of working height.

#### **MORE ACCESS**

• Dual capacity and class-leading reach in every direction.

#### **SMART DESIGN**

• Fewer buttons and switches used to position the platform and less time spent learning to use the platform controls.

## **Standard Features**

- Platform 0.91 x 2.44 m
- Side entry with drop bar mid rail
- Drive-Out Extendable Axles
- 173° Hydraulic Platform Rotator
- Swing-Out Engine Tray
- 12V-DC auxiliary power
- · Hour meter
- Control ADE® Advanced Design Electronics System
- · Gull-Wing Steel Hoods
- Platform console machine status light
- · Lifting/Tie Down Lugs
- Engine Distress Warning/Shut down system
- LCD Panel at Operator's Platform
- · Platform Tool Tray
- 3.96 m to 6.10 m Telescoping jib
- · Four wheel steer / two wheel steer/ crab steer
- Powered side stow on jib
- · Selectable dual platform capacity system (230 kg/450 kg)

- · Four wheel drive
- · Load sensing hydraulics
- · Selectable creep speed on drive / lift and swing functions
- AC cable to platform
- 5 degree tilt alarm and indicator light
- Interactive Display at Ground Controls
- Horn
- Multiple function operation
- Full proportional drive joystick control with integral thumb steer switch
- Full proportional main boom and swing joystick control
- Multiple speed control for telescope
- Load sensing system
- · Ground control selector switch with key lock
- · Hydrostatic drive transmission
- 2.44 m articulating jib
- · JLG Skyguard active system



#### \* Provides indicator lights at platform control console for system distress, fuel level, low fuel, 5 degree tilt light, foot switch statusand SkyPower® Package 2.

## **Standard Specifications**

#### Power Source

- Diesel Engine Deutz TD
- · Fuel Tank Capacity

## Hydraulic System

- · Hydraulic Tank Capacity
- · Auxiliary Power

### Tyres

- Standard
- <sup>1</sup> Includes platform mounted worklights and drive/backup lights.
- <sup>2</sup> Includes battery heater and oil tank heater.
- <sup>3</sup> Includes console cover, boom wipers and cylinder bellows.
- 4 Includes extreme cold engine oil, fuel conditioner, engine block

- 74.4 kW 200 L
- 284.2 L 12V DC

#### 445/50D710 24 ply Foam-Filled

heater, battery blanket, glow plugs, hydraulic tank heater, and oversized footswitch. Arctic hydraulic oil priced separately.

<sup>5</sup> Not available in all markets.

# **Accessories & Options**

- 0.91 m x 1.83 m Self closing inward swing gate
- Light Package <sup>1</sup>
- Soft Touch 0.91 m x 2.44 m Platform Proximity System with Fall Arrest
- Cold Weather Start Kit <sup>2</sup>
- Hostile Environment Kit <sup>3</sup>
- Flashing Amber Beacon
- Cold Package Plus <sup>4</sup>
- Synthetic Biodegradable Hydraulic Oil
- SkyWelder® Package 2
- Nite Bright® Package<sup>2</sup> · Skyglazier package
- · Skyguard beacon (ILOS)

- Arctic package
- Skypower 7,500W on-board generator package
- · Generator hourmeter
- · Hydraulic Oil Cooler (Deutz)
- · Platform worklights
- · Head & Tail Lights
- 13mm airline to platform
- · All motion alarm
- · Euro Plug & Socket
- · Special paint colour
- · All Motion Alarm
- 445/65-24 Solid Tyres
- · Spark arresting type muffler




### **Performance**

Working Height	58.56 m
<ul> <li>Working Outreach</li> </ul>	25.03 m
Below Ground Reach	1.47 m
• Swing	360° Continuous
- Platform Canacity	

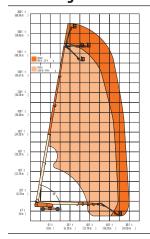
Platform Capacity 454 kg Restricted 227 kg Unrestricted · Platform Rotator · Jib Length

• Turning Radius (Outside) Axles Retracted 9.52 m Axles Extended 6.6 m

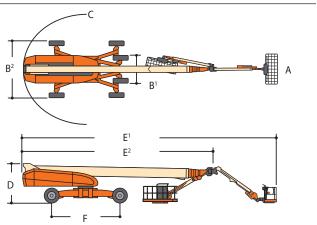


<sup>&</sup>lt;sup>1</sup> Certain options or country standards increase weight.

## **Reach Diagram**



# **Dimensions**



### **IMPORTANT**

JLG is continually researching and developing products and reserves the right to make modifications without prior notice. All data in this document is indicative. Certain options or country standards will increase weight. Specifications may change to meet country standards or with the addition of optional equipment.



## **JLG EMEA BV**

Polaris Avenue 63 2132 JH Hoofddorp The Netherlands Tel: +31 (0)23 565 5665 Fax: +31 (0)23 557 3750

www.jlg.com

<sup>&</sup>lt;sup>2</sup> With Standard tires