

Performance

Rated Capacity	10,000 lb	4,536 kg
Maximum Lift Height	75 ft	22.86 m
Load at Max Height	6,000 lb	2,720 kg
Maximum Forward Reach	60 ft	18.29 m
Load at Max Reach	2,100 lb	950 kg
Frame Leveling	8°	
Lift Speed (boom retracted)		
Up	26 sec	
Down	22 sec	
Boom Speed		
Extended	30 sec	
Retracted	22 sec	
Top Travel Speed (4-Speed)	17 mph	28 kph
Drawbar Pull (loaded)	22,500 lb	100 kN
Outside Turning Radius	160 in	4.1 m
Operating Weight	43,600 lb	19,780 kg

Standard Specifications

Engine

Make and Model	Cummins QSB4.5L Tier 4 F	
No. of Cylinders	4	
Displacement	275 cu in.	4.5 L
Gross Power Basic	160 hp	119 kW
Maximum Torque @ 1500 rpm	460 lb-ft	624 Nm
Fuel Tank Capacity	43 gal	163 L
Gross Power Basic Maximum Torque @ 1500 rpm	160 hp 460 lb-ft	119 kW 624 Nm

Transmission

Hydrostatic 2-speed forward and 2-speed reverse

Axles

Trunnion mounted planetary 48° steer axles. Integral steer cylinder. High bias limited slip differential on front axle.

Brakes

Service brakes are inboard wet disc brake on front and rear axles. Parking brakes are wet disc spring-applied hydraulic release on front axle.

Tires

Standard 17.5-25 SGG Foam Firestone

Cab

- Certified ROPS/FOPS structure Horn
- Tilt & declutch on joystick
- Adjustable seat
- Anti-theft · Single joystick controls

Steering 4-Wheel

Hydraulic power steering with manual backup. Operator selectable 4-wheel circle, 4-wheel crab, 2-wheel front.

Instruments

- Volt meter
- Engine oil pressure gauge Fuel gauge
- Hourmeter
- · Temperature gauge · DEF gauge

Hydraulic System-Implement

342 L

Load sense piston pump. Auxiliary hydraulics used for all attachments equipped with cylinders or other hydraulic components.



Accessories & Options

- Enclosed Cab
- Brick Guards
- Wiper Package

- Road Lights
- Arctic Package
- · Air Shut Off Valve • Operator Confidence • SmartLoad Technology
- Air Conditioning • Work Lights
- Package
- White Noise Back Up Alarm
- Ride Control & Boom Float · Hydraulic Coupler

Att	m ma	on'	rc.
	ш	СШ	60

Fork-Mounted Extendable Truss

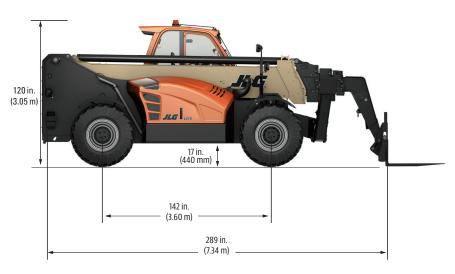
Standard Carriage	50 in. 60 in.	1.3 m 1.5 m
Side-Tilt Carriage	72 in. 50 in. 60 in. 72 in.	1.8 m 1.3 m 1.5 m 1.8 m
Swing 90° or 180° Carriage	72 in.	1.8 m
Dual Fork Positioning Carriage	50 in.	1.3 m
Side-Shift Carriage	48 in.	1.3 m
Pallet Forks	2.36 in. x 4 in. x 48 in. 2.36 in. x 5 in. x 48 in.	60 mm x 102 mm x 1.2 m 60 mm x 127 mm x 1.2 m
Lumber Forks	2.00 in. x 7 in. x 60 in. 2.36 in. x 6 in. x 60 in. 2.00 in. x 6 in. x 72 in.	51 mm x 178 mm x 1.5 m 60 mm x 152 mm x 1.5 m 51 mm x 152 mm x 1.8 m
Cubing Forks	2 in. x 2 in. x 48 in.	51 mm x 51 mm x 1.2 m
Material Bucket	72 in., 1.0 cu yd	1.8 m, 0.76 m ³
Fork-Mounted Work Platform Sheet Material Handler	8 ft, 6,000 lb Capacity	1.8 m, 2,722 kg Capacity



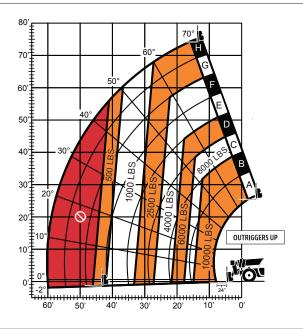
Dimensions

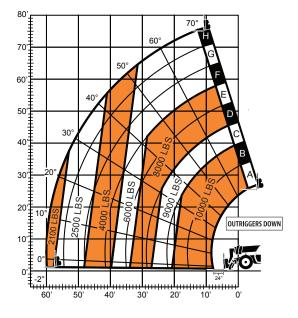
All dimensions are approximate.





Load Chart





The JLG "1, 2 & 5" Warranty

We provide coverage for one (1) full year on the entire machine, two (2) full years or 2,000 hours on the drivetrain and cover all specified major structural components for five (5) years. Due to continuous product improvements, we reserve the right to make specification and/or equipment changes without prior notification.

Part No: 3132254 R0220 Printed in USA



JLG Industries, Inc.

1 JLG Drive McConnellsburg, PA 17233-9533 Telephone 717-485-5161 Toll-free in US 877-JLG-LIFT Fax 717-485-6417